Template periodic disclosure for the financial products referred to in Article 8, paragraphs 1, 2 and 2a, of Regulation (EU) 2019/2088 and Article 6, first paragraph, of Regulation (EU) 2020/852

Product name: WCM Global Equity Fund (the "Fund")

Legal entity identifier: 549300XZIX0LZIQITZ41

Environmental and/or social characteristics

Did this financial product have a sustainable investment objective? Yes No It made **sustainable** It promoted Environmental/Social (E/S) characteristics and investments with an while it did not have as its objective a environmental objective: % sustainable investment, it had a proportion of in economic activities that % of sustainable investments qualify as environmentally with an environmental objective in economic sustainable under the EU activities that qualify as environmentally Taxonomy sustainable under the EU Taxonomy in economic activities that do with an environmental objective in not qualify as environmentally economic activities that do not qualify as sustainable under the EU environmentally sustainable under the EU Taxonomy Taxonomy with a social objective It made **sustainable investments** It promoted E/S characteristics, but **did not** Χ make any sustainable investments with a social objective: ___%

that contributes to an environmental or social objective, provided that the investment does not significantly harm any environmental or social objective and that the investee companies follow good governance practices.

Sustainable investment means
an investment in an

economic activity

The EU Taxonomy is a classification system laid down in Regulation (EU) 2020/852, establishing a list of environmentally sustainable economic activities. That Regulation does not include a list of socially sustainable

economic activities.

investments with an environmental objective might be aligned with the Taxonomy or not.

Sustainable

Sustainability indicators massure

indicators measure how the environmental or social characteristics promoted by the financial product are attained.

To what extent were the environmental and/or social characteristics promoted by this financial product met?

The Fund invests primarily in equity securities of large cap global companies located worldwide, including emerging markets, which are listed or traded on Recognised Markets. As a key component of the Fund's bottom-up fundamental approach, the Sub-Investment Manager conducts a non-financial ESG analysis, with respect to corporate culture and governance research as detailed below, on at least 80% of the Fund's net assets on an ongoing basis, or as the investment horizon of a particular company may dictate.

1

Throughout the reference period the Fund continued to apply exclusionary screens as detailed in the prospectus and below. No investments in these sectors were made by the Fund:

- Oil & gas drilling, exploration and production
- Coal and consumable fuels
- Power generation via fossil fuels combustion
- Tobacco
- Controversial weapons
- Companies who fail to meet corporate culture internal rating criteria

All positions in the Fund were also subject to analysis under the Sub-Investment Manager's Culture and Human Capital Framework. The Framework is a structured process through which all prospective and current holdings are assessed and which define characteristics that are considered essential to promoting healthy, sustainable corporate cultures. The Factors that are considered are:

Internal candor and communication

Examples of material deficiencies:

- o Willful ignorance of shortcomings that causes problems to go unaddressed
- o "Cultures of fear" in which feedback is discouraged and/or punished
- o Dysfunctional communication norms that prevent issues from being surfaced to leadership in a timely manner
- Risk Management

Examples of material deficiencies:

- o Cultural norms which encourage excess risk taking and/or disregard for regulatory compliance
- o Silencing and/or punishment of whistleblowers
- Employee engagement and retention

Examples of material deficiencies:

- o Evidence of prolonged, systemic disengagement and/or lack of employee "buy-in"
- o Levels of employee turnover that are unsustainable with respect to the company's ability to hire and train suitable replacements
- Cultural stewardship and succession planning

Examples of material deficiencies:

- o Failure of management to uphold and reinforce the stated values of the organization
- o Poorly planned and/or executed succession in key leadership positions, leading to cultural deterioration
- Idiosyncratic risk factors

Examples of material deficiencies:

- o Norms which encourage predatory sales practices
- o Norms which create unsafe working conditions for manufacturing personnel
- o Norms which introduce excess risk of cybersecurity breaches

Any new companies under consideration for inclusion in the Fund but which were found to have a material deficiency in the Human Capital Factors were not eligible for portfolio inclusion (the test is binary). For the Fund's current holdings, where there is a material deficiency and no constructive response and enagement to change by the company, will lead to divestment by the Fund.

For clarity, a material deficiency is defined as a pattern of behaviour likely to cause sustained impairment of an organisations' human capital and corproate culture. An example of a material deficiency could be silencing and/or punishment of whistleblowers.

Over the reference period, no new investments were included in the Fund where material deficiencies were identified and all Fund holdings passes the Sub-Investment Manager's Culture and Human Capital Framework."

How did the sustainability indicators perform?

Environmental Characteristics

The portfolio maintained 0% exposure to companies involved in power generation or owning fossil fuel reserves, and the portfolio maintained 0% exposure to the following GICS Industries:

- Oil and gas drilling
- Coal and consumable fuels
- Oil and gas exploration and production
- Tobacco

Looking at greenhouse gas ("GHG") emissions, the portfolio's weighted average carbon intensity (i.e., WACI) decreased from 107.23 as of September 30, 2023 to 76.44 as of

September 30, 2024. Relative to its MSCI ACWI benchmark, the relative WACI decreased from 75.9% as of September 30, 2023 to 64.7% as of September 30, 2024.

Over the course of the past year, none of the portfolio companies have had any environmental controversies material to their business performance.

The list includes the investments constituting the greatest proportion of investments of the financial product during the reference period which is: 1 October 2023 to 30 September 2024

In 2024, we established a position in GE Vernova, a leading global provider of energy technology and services, and as of September 30, 2024, it constituted 3% of our portfolio. The company's comprehensive offerings include renewable energy solutions, grid modernization products, and digital energy services. Our investment thesis is centered around the global energy market's urgent need to transition to cleaner energy sources and growing electricity demand, and we expect GE Vernova will be able to continue to benefit from robust electrification and energy transition trends, supported by an improving cultural trajectory.

Social Characteristics

Prior to purchasing new securities, the investment team continued to assess companies against our Human Capital Framework to surface deficiencies across five categories: Candor & Communication, Risk Management, Engagement & Retention, Stewardship & Succession, and Idiosyncratic. All new companies purchased in the portfolio over the last year had no deficiencies flagged across these five dimensions, and during the course of annual refreshes of the Human Capital Frameworks for existing holdings, we surfaced no new deficiencies across the portfolio. Consequently, the investment team determined existing and new positions upheld high social standards, emphasized human capital management, and scored highly across our criteria. Moreover, none of the portfolio companies have had any social controversies material to their business performance.

Outside of our portfolio positions and during the course of normal investment research, we surfaced three deficiencies in May, 2024 in our Human Capital Framework for trucking company SAIA. This led us to engage the CEO on these and other industry topics in June, 2024, and subsequently, we revised our assessment of the company as a result of this engagement assuaging concerns. Nonetheless, we did not invest in the company.

...and compared to previous periods?

Much of the year on year performance and commentary is noted in the above section. In summary, as this reporting period compares to the previous reporting period:

There were no environmental and/or social controversies

- There were no breaches of the fund's binding elements
- Weighted average carbon intesnity decrease is shown below:

	Previous period: 1/10/22 - 30/09/23		Current period: 1/10/23 - 30/09/24	
	Fund	Benchmark	Fund	Benchmark
Weighted average carbon intensity	107.23	141.28	76.44	118.1
Year on year change			-29%	-16%

- Added specific holdings to the portfolio that focus on renewable energy
- Continued high social standards and emphasis on human capital management through application of the human capital framework (as detailed in the sections above).
- What were the objectives of the sustainable investments that the financial product partially made and how did the sustainable investment contribute to such objectives?

Not applicable. The Fund promoted E/S characteristics but did not make any sustainable investments.

How did the sustainable investments that the financial product partially made not cause significant harm to any environmental or social sustainable investment objective?

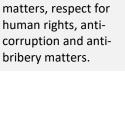
Not applicable.

How were the indicators for adverse impacts on sustainability factors taken into account?

Not applicable.

Were sustainable investments aligned with the OECD Guidelines for Multinational Enterprises and the UN Guiding Principles on Business and Human Rights? Details:

Not applicable.



Principal adverse

negative impacts of

sustainability factors

impacts are the most significant

investment

decisions on

relating to

environmental, social and employee



How did this financial product consider principal adverse impacts on sustainability factors?

The Fund did not consider PAIs for the reference period of this periodic report.



What were the top investments of this financial product?

		%	
Largest investments	Sector	Assets	Country
Novo Nordisk A/S Class B	Health Care	4.7	Denmark
Amazon.com, Inc.	Consumer Discretionary	4.4	United States
GE Aerospace	Industrials	4.2	United States
Microsoft Corporation	Information Technology	3.9	United States
3i Group plc	Financials	3.8	United Kingdom
Arista Networks, Inc.	Information Technology	3.2	United States
Datadog Inc Class A	Information Technology	3.1	United States
Arthur J. Gallagher & Co.	Financials	3.1	United States
UnitedHealth Group Incorporated	Health Care	3.1	United States
NVIDIA Corporation	Information Technology	3.1	United States
Canadian Pacific Kansas City Limited	Industrials	3.1	Canada
Entegris, Inc.	Information Technology	3.1	United States
AppLovin Corp. Class A	Information Technology	3.0	United States
Booz Allen Hamilton Holding Corporation Class A	Industrials	3.0	United States
Intuitive Surgical, Inc.	Health Care	3.0	United States

To comply with the EU Taxonomy, the criteria for fossil gas include limitations on emissions and switching to fully renewable power or low-carbon fuels by the end of 2035. For nuclear energy, the criteria include comprehensive safety and waste management rules.

Enabling activities directly enable other activities to make a substantial contribution to an environmental objective.

activities are activities for which low-carbon alternatives are not yet available and among others have greenhouse gas emission levels corresponding to


Transitional

the best performance.

What was the proportion of sustainability-related investments?

Not applicable.

What was the asset allocation?



#1 Aligned with E/S characteristics includes the investments of the financial product used to attain the environmental or social characteristics promoted by the financial product. #2Other includes the remaining investments of the financial product which are neither aligned with the environmental or social characteristics, nor are qualified as sustainable investments.



6

Taxonomy-aligned activities are expressed as a share of:

- turnover
 reflecting the
 share of revenue
 from green
 activities of
 investee
 companies.
- capital
 expenditure
 (CapEx) showing
 the green
 investments made
 by investee
 companies, e.g. for
 a transition to a
 green economy.
- operational expenditure (OpEx) reflecting green operational activities of investee companies.

In which economic sectors were the investments made?

Sector	Sub-sector	Weighting (%)
Communication		
Services	Interactive Home Entertainment	0.2
Consumer Discretionary	Apparel Accessories & Luxury Goods	1.9
	Automobile Manufacturers	1.9
	Broadline Retail	4.4
	Casinos & Gaming	0.4
	Home Improvement Retail	2.5
Consumer Staples	Consumer Staples Merchandise Retail	1.0
	Packaged Foods & Meats	0.4
	Personal Care Products	0.9
e: l	Asset Management & Custody Banks	3.8
	Diversified Banks	2.6
	Insurance Brokers	3.1
Financials	Investment Banking & Brokerage	1.9
	Reinsurance	0.6
	Transaction & Payment Processing Services	5.6
	Health Care Distributors	2.8
	Health Care Equipment	3.0
Health Care	Life Sciences Tools & Services	3.9
	Managed Health Care	3.1
	Pharmaceuticals	7.2
	Aerospace & Defense	5.5
Industrials	Cargo Ground Transportation	1.6
	Environmental & Facilities Services	2.6
	Heavy Electrical Equipment	1.0
	Industrial Machinery & Supplies & Components	0.6
	Rail Transportation	3.1
	Research & Consulting Services	3.0
Information Technology	Application Software	7.3
	Communications Equipment	3.2
	Internet Services & Infrastructure	0.9
	Semiconductor Materials & Equipment	4.3
	Semiconductors	5.0
	Systems Software	3.9
N 4 - 4 - 11 - 1 -	Fertilizers & Agricultural Chemicals	1.9
Materials	Industrial Gases	2.8
Cash	Cash	2.1



To what extent were the sustainable investments with an environmental objective aligned with the EU Taxonomy?

Not applicable.

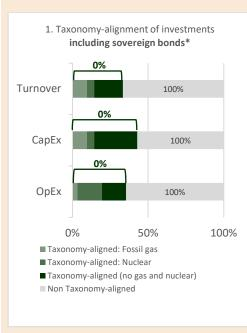
Did the financial product invest in fossil gas and/or nuclear energy related activities complying with the EU Taxonomy¹?

Yes:

In fossil gas
In nuclear energy

X No

The graphs below show in green the percentage of investments that were aligned with the EU Taxonomy. As there is no appropriate methodology to determine the taxonomy-alignment of sovereign bonds*, the first graph shows the Taxonomy alignment in relation to all the investments of the financial product including sovereign bonds, while the second graph shows the Taxonomy alignment only in relation to the investments of the financial product other than sovereign bonds.



are

investments with an

for environmentally

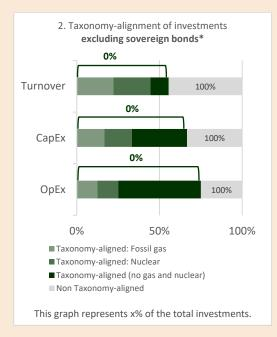
under Regulation

(EU) 2020/852.

sustainable

sustainable economic activities

environmental objective that do not take into account the criteria



- * For the purpose of these graphs, 'sovereign bonds' consist of all sovereign exposures.
- What was the share of investments made in transitional and enabling activities?

The share of investments in transitional and enabling activities invested in by the Fund was 0%.

How did the percentage of investments that were aligned with the EU Taxonomy compare with previous reference periods?

8

¹ Fossil gas and/or nuclear related activities will only comply with the EU Taxonomy where they contribute to limiting climate change ("climate change mitigation") and do not significantly harm any EU Taxonomy objective see explanatory note in the left hand margin. The full criteria for fossil gas and nuclear energy economic activities that comply with the EU Taxonomy are laid down in Commission Delegated Regulation (EU) 2022/1214.

Not applicable since the fund does not make any investments aligned with the EU Taxonomy.



What was the share of sustainable investments with an environmental objective not aligned with the EU Taxonomy?

Not applicable.



Reference

the financial product attains

the

social

benchmarks are indexes to measure whether

environmental or

characteristics that they

promote.

What was the share of socially sustainable investments?

Not applicable.



What investments were included under "other", what was their purpose and were there any minimum environmental or social safeguards?

Cash and other instruments such as deposits were used for liquidity, hedging and efficient portfolio management. To the extent that these instruments were used, they constituted a minority of the Fund's holdings and have adequate minimum safeguards, achieved through exclusions and investment screening criteria.



What actions have been taken to meet the environmental and/or social characteristics during the reference period?

During the reference period, the environmental and/or social characteristics were met by following the investment strategy and applying exclusion criteria as per the supplement for the Fund. The investment strategy and/or exclusion criteria are monitored to ensure adherence including reevaluating, on an annual basis, each portfolio company against the Sub-Investment Manager's Human Capital Framework.

During the reference period and as part of annual due diligence, the Sub-Investment Manager reviewed all portfolio and additional focus list (i.e., shortlist) companies for human capital deficiencies. In total, 95 companies were examined with five material deficiencies discovered across two non-portfolio companies. Of the companies purchased or previously held in the portfolio, no material deficiencies were discovered during the reference period.



How did this financial product perform compared to the reference benchmark?

How does the reference benchmark differ from a broad market index?
Not applicable.

How did this financial product perform with regard to the sustainability indicators to determine the alignment of the reference benchmark with the environmental or social characteristics promoted?

Not applicable.

- How did this financial product perform compared with the reference benchmark?
 Not applicable.
- How did this financial product perform compared with the broad market index?`
 Not applicable.